

Fund Fact Sheet | 28 February 2025

REKSA DANA SYARIAH BNI AM DANA PENDAPATAN TETAP SYARIAH ARDHANI

11-Jul-16

16-Aug-16

1.575.06

Rupiah

Daily

Max. 2%

Max. 2%

Max. 2%

Medium

Rp10.000

5,000,000,000

Sharia Fixed Income Fund

Effective Date Effective Letter S-350/D.04/2016 Launch Date Туре Sharia Fixed Income Fund NAV/Unit Total NAV 315,315,829,345 Total NAV (All Classes) 315,315,829,345 Currency Minimum Investment **Total Units Offered NAV Calculation** Subscription Fees Redemption Fees Switching Fees Management Fees Max. 2.50% p.a. Custodian Fees Max. 0.15% p.a. ISIN Code IDN000246303 Mutual Fund Ownership Can be accessed from https://akses.ksei.co.id

BNI Asset Management Profile

PT BNI Asset Management is one of the largest asset management companies in Indonesia with experience over 20 years since its establishment as the asset management division of PT BNI Securities in 12 April 1995. The company spun off from PT BNI Securities in 2011, and had earned its license as Investment Manager from Bapepam-LK (No. KEP-05/BL/MI/2011, dated 7 July 2011). Currently, the company is managing 80 (eighty) mutual fund products

Investment Objectives

Obtain maximum investment returns in the long term through strategic allocation in Fixed Income Sharia Securities/Sukuk and Sharia money market instruments, by controlling investment risk through a selective selection of Sharia Fixed Income Securities/Sukuk and not contradicting Sharia Principles in the Capital Market.

Investment Policy

Minimum 80% and maximum 100% of the Net Asset Value on Fixed Income Sharia Securities / Sukuk issued by the Government of the Republic of Indonesia and/or corporations traded on the Indonesia Stock Exchange.

Min. 0% and max. 20% of Net Asset Value on Money Market instruments

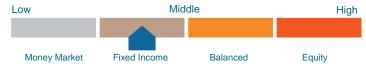
Main Risks

- Changing economic and political condition risks
- Default risks
- Liquidity risks
- Volatility risks
- Full closures risks · Currrency risks

Risk Profile

- Risk level

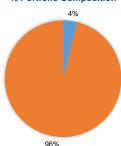
Risk Classification



Top 10 Underlying Securities

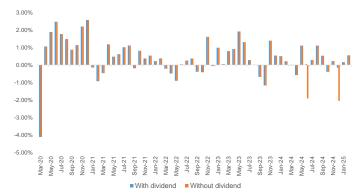
SUKUK	PBS015 (7.71%)
SUKUK	PBS039 (7.67%)
SUKUK	PBS004 (7.63%)
SUKUK	PBS032 (7.49%)
SUKUK	PBS034 (7.20%)
SUKUK	PBS023 (7.05%)
SUKUK	PBS022 (6.17%)
SUKUK	PBS003 (6.12%)
SUKUK	PBS029 (6.03%)
SUKUK	PBS005 (5.67%)

% Portfolio Composition



Sharia Cash & TD Govt Sukuk

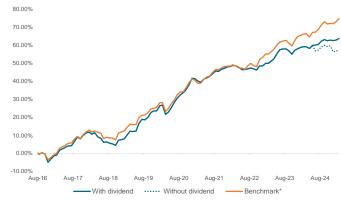
Monthly Fund Performance in The Last 5 Years



Custodian Profile

PT Bank DBS Indonesia (DBSI) obtained a license to open a Custodian business and operational to the Capital Market and Financial Institution Supervisory Agency (BAPEPAM & LK) on August 9th, 2006 with Decree number KEP-02/BL/Kstd/2006.

Fund Performance vs Benchmark (Cumulative)



Mutual Fund Performance

Date: 28-Feb-25								
Performance	YTD	1 Mo	3 Mo	6 Mo	1 Yr	3 Yr	5 Yr	Since Inception
Mutual Fund	0.71%	0.55%	-1.35%	-1.00%	-1.04%	5.85%	24.21%	57.51%
Mutual Fund with dividend	0.71%	0.55%	0.55%	0.91%	2.88%	10.04%	29.13%	63.75%
Benchmark*	1.63%	0.97%	1.58%	2.09%	5.21%	17.18%	36.44%	74.80%

	Month	Without dividend	With dividend	Additional Info - YTM: 6.49%
Best month	Aug-24	1.11%	1.11%	- Current yield: 6.46%
Worst month	Dec-24	-2.05%	-0.58%	- Duration: 6.73

In accordance with OUK regulations, proof of confirmation of purchase, transfer, redemption transactions is valid proof of Unit Penyertaan ownership, which is issued by the Custodian Bank which can be viewed via the

DISCIAIMENT THROUGH MUTUAL FUNDS CONTAINS RISK. BEFORE DECIDING TO INVEST, PROSPECTIVE INVESTORS MUST READ AND UNDERSTAND THE PROSPECTUS. PAST PERFORMANCE DOES NOT GUARANTEE/REFLECT PERFORMANCE INDICATIONS IN THE TIME TO COME. OTORITAS JASA KEUANGAN DOES NOT GIVE A STATEMENT TO APPROVE OR NOT APPROVE THIS FUND, AND DOES NOT GIVE A STATEMENT ABOUT THE TRUTH OR ADEQUACY OF THIS FUND'S PROSPECTUS. EVERY STATEMENT THAT CONTRADICT THE PREVIOUS STATEMENTS IS A LAW VIOLATION. Mutual Funds are not part of third party deposits on Banks and are not included in the scope of the object of the deposit insurance program by Lembaga Penjamin Simpanan. Mutual funds are Capital Market products and not products issued by Sales/Banking Agents. An Investment Fund Selling Agent is not responsible for the demands and risks of managing the portfolio of mutual funds carried out by the Investment Manager. This product information summary does not replace the Mutual Fund Prospectus and is prepared by PT BNI Asset Management only for information needs and does not constitute a form of offer to buy or demand to sell. All information contained in this document is presented correctly. If necessary, investors are advised to seek professional opinion before making an investment decision. Past performance is not necessarily a guide to future performance, nor is it an estimate made to provide an indication of future performance or trends. PT BNI Asset Management as the Investment Manager is licensed and supervised by the OJK.

PT BNI ASSET MANAGEMENT

Centennial Tower, 19th Floor Jln. Gatot Subroto Kav 24 & 25 Jakarta 12930 T. +62-21 2996 9646 (Hotline) / F. +62-21 2996 9647 E. customerservices@bni-am.co.id





PT BNI Asset Management is licensed and supervised by Otoritas Jasa Keuangan



