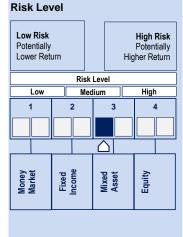
Schroder Dana Kombinasi

All data expressed as of 28 February 2025, unless otherwise stat

Effective Date 21 December 2004 **Effective Statement** S-3798/PM/2004 Launch date 27 December 2004 Currency IDR Unit Price (NAV per Unit) IDR 4,498.7 Fund Size IDR 458,083,106,511 **Minimum Initial Subscription** IDR 10,000 (Not applicable if subscription is made via Mutual Fund Selling Agent). Number of Offered Units 3,000,000,000 Valuation Period Daily Subscription Fee Maximum 2% **Redemption Fee** Maximum 1% **Switching Fee** Maximum 1% **Management Fee** Maximum 1.5% p.a. **Custodian Bank** PT Bank HSBC Indonesia **Custodian Fee** Maximum 0.25% p.a. **ISIN Code** IDN00000205 **Bloomberg Ticker** SCHKOMB IJ Benchmark Average Deposit Rate net + 2% (*) Main Risk Factor Risk of Deteriorating Economic and **Political Conditions Risk of Decrease In Investment** Value **Risk of Liquidity** Risk of Dissolution and Liquidation **Dividend Distribution** Semi-annual



About Schroders

PT. Schroder Investment Management Indonesia ("PTSIMI") is a 99% owned subsidiary of Schroders Plc. headquartered in the United Kingdom. Schroders started its investment management business in 1926 and managed funds approximately USD 1042.7 billion (as of September 2024) for its clients worldwide. PT. SIMI manages funds aggregating IDR 53.86 trillion (as of February 2025) for its retail and institutional clients in Indonesia including pension funds, insurance companies and social foundations. PTSIMI is licensed and supervised by the Financial Services Authority (OJK) based on decree no. KEP-04/PM/MI/1997 dated 25 April 1997.

Investment Objective

The Investment Objective of Schroder Dana Kombinasi is to achieve income growth through active portfolio management in equity securities, debt securities and money market instruments including deposits, depending on Indonesian economic backdrop and with focus on investment risk.

Investment Policy		Asset Allocation as of Reporting Date			
Equities	1% - 30%	Equities	22.85%		
Debt Securities	49%-79%	Debt Securities	73.09%		
Money Market	1%-50%	Money Market	4.06%		

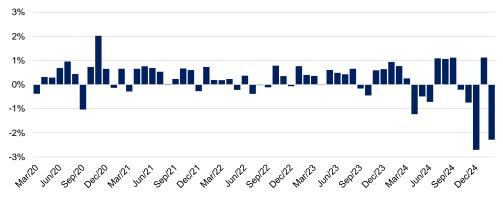
Top Holdings

Adaro Andalan Indonesia Tbk. (Equity)	2.48%
GoTo Gojek Tokopedia Tbk. (Equity)	8.80%
Mitra Adiperkasa Tbk. (Equity)	2.61%
OBLIGASI NEGARA REPUBLIK INDONESIA SERI FR0037 (Bond)	8.13%
OBLIGASI NEGARA REPUBLIK INDONESIA SERI FR0042 (Bond)	3.54%
OBLIGASI NEGARA REPUBLIK INDONESIA SERI FR0059 (Bond)	5.07%
SBSN SERI PBS017 (Sukuk)	5.67%
SBSN SERI PBS021 (Bond)	15.45%
SBSN SERI PBS030 (Bond)	4.27%
SBSN SERI PBS032 (Sukuk)	21.49%

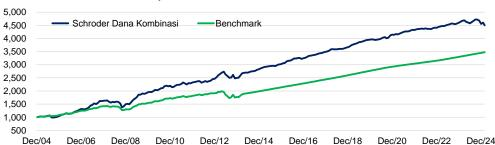
Investment Performance

Period	1 Month	3 Month	6 Month	YTD	1 Year	3 Year	5 Year	SI ^
Schroder Dana Kombinasi	-2.29%	-1.35%	-1.21%	-1.19%	0.56%	7.90%	18.81%	370.15%
Benchmark	0.36%	1.12%	2.27%	0.75%	4.63%	13.70%	24.45%	247.73%
The Best Monthly Return	5.59% (Jul-09)						^ Sind	ce Inception
The Worst Monthly Return	-10.05%	(Oct-08)						

Monthly Returns During the Last 5 Years



Unit Price Movement Since Inception



(*) Benchmark History

Since June 2014 January 2013 to June 2014 Prior to January 2013

- : Average Time Deposit net + 2%
- : 20% JCI +80% (80% HSBC Bond Index + 20% JIBOR 1 Month)
- : 20% JCI + 80% Average Time Deposit

Award



About Custodian Bank

PT Bank HSBC Indonesia (formerly PT Bank Ekonomi Raharja), which has been operating in Indonesia since 1989, is part of the HSBC Group and has a license from OJK to operate as a custodian in the capital market based on decision No KEP-02/PM.2/2017 dated 20 January 2017. PT Bank HSBC Indonesia is registered and supervised by the OJK.

MORE INFORMATION IS AVAILABLE IN THE FUND'S PROSPECTUS, WHICH IS AVAILABLE AT WWW.SCHRODERS.CO.ID

BASED ON THE PREVAILING OJK REGULATION, SUBSCRIPTION, SWITCHING AND REDEMPTION CONFIRMATION LETTERS ARE VALID PROOF OF MUTUAL FUND UNITS OWNERSHIP, WHICH ARE ISSUED AND DELIVERED BY THE CUSTODIAN BANK. INVESTMENT THROUGH MUTUAL FUNDS CONTAINS RISK. PRIOR TO INVESTING IN MUTUAL FUND, PROSPECTIVE INVESTORS MUST READ AND UNDERSTAND THE PROSPECTUS. PAST PERFORMANCE DOES NOT GUARANTEE/REFLECT INDICATIONS OF FUTURE PERFORMANCE. THE INDONESIAN FINANCIAL SERVICES AUTHORITY (OJK) MAKES NO STATEMENT OF APPROVAL OR DISAPPROVAL OF THIS INSTRUMENT, NOR EXPRESSING THE ACCURACY OR ADEQUACY OF THE CONTENTS OF THIS MUTUAL FUND PROSPECTUS. ANY STATEMENT CONTRARY WITH THESE MATTER IS AN ILLEGAL ACT.

Mutual fund is a capital market product and is not issued by Mutual Fund Selling Agent/banks. Mutual Fund Selling Agent is not responsible for the demands and risks of managing the mutual fund portfolio carried out by PT Schroder Investment Management Indonesia ("PTSIMI"). This fund factsheet does not replace the Mutual Fund Prospectus and has been prepared by PTSIMI for information purposes only and is not an offer to buy or a request to sell. All information contained in this document is presented correctly. If necessary, investors are advised to seek professional opinion before making investment decisions. Past performance is not necessarily a guide to future performance, nor are estimates made to give an indication of future performance or trends. PTSIMI as the Investment Manager is registered and supervised by the OJK.



Facebook: Schroders Indonesia Youtube: Schroders Indonesia LinkedIn: Schroders

Schroders