Schroder 90 Plus Equity Fund

All data expressed as of 31 January 2025, unless otherwise stated

Fund Category: Equity

Effective Date

01 April 2010

Effective Statement

S-2880/BL/2010

Launch date

21 April 2010

Currency

IDR

Unit Price (NAV per Unit)

IDR 1,900.91

Fund Size

IDR 520,217,110,035

Minimum Initial Subscription

IDR 10,000

(Not applicable if subscription is made via

Mutual Fund Selling Agent).

Number of Offered Units

15,000,000,000

Valuation Period

Daily

Subscription Fee

Maximum 2%

Redemption Fee

Maximum 1%

Switching Fee

Maximum 1.5%

Management Fee

Maximum 2.5% p.a.

Custodian Bank

Citibank NA, Indonesia

Custodian Fee

Maximum 0.25% p.a.

ISIN Code

IDN000099405

Bloomberg Ticker

SCHEQ90 IJ

Benchmark

JCI Index

Main Risk Factor

Risk of Deteriorating Economic and Political Conditions

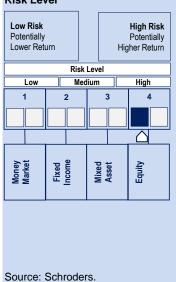
Risk of Decrease In Investment Value

Risk of Liquidity

Risk of Dissolution and Liquidation

Risk of Regulatory Change

Risk Level



About Schroders

PT. Schroder Investment Management Indonesia ("PTSIMI") is a 99% owned subsidiary of Schroders PIc. headquartered in the United Kingdom. Schroders started its investment management business in 1926 and managed funds approximately USD 1042.7 billion (as of September 2024) for its clients worldwide. PT. SIMI manages funds aggregating IDR 59.53 trillion (as of January 2025) for its retail and institutional clients in Indonesia including pension funds, insurance companies and social foundations. PTSIMI is licensed and supervised by the Financial Services Authority (OJK) based on decree no. KEP-04/PM/MI/1997 dated 25 April 1997.

Investment Objective

Schroder 90 Plus Equity Fund aims to provide potential for capital growth and an attractive return on investment over the long term by capitalising on the growth of the Indonesian capital market.

Investment Policy

Asset Allocation as of Reporting Date

Equities	90 -100%	Equities	96.72%
Money Market	0 -10%	Money Market	3.28%

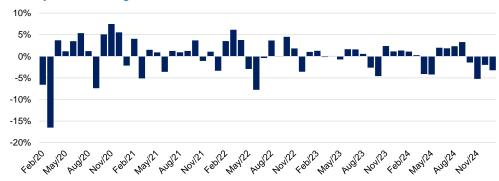
Top Holdings

ASTRA INTERNATIONAL Tbk (Equity)	3.23%
BANK CENTRAL ASIA Tbk (Equity)	9.45%
BANK MANDIRI (PERSERO) Tbk (Equity)	6.02%
BANK RAKYAT INDONESIA (PERSERO) Tbk (Equity)	9.90%
GOTO GOJEK TOKOPEDIA Tbk (Equity)	3.11%
INDOFOOD CBP SUKSES MAKMUR Tbk (Equity)	4.20%
INDOSAT Tbk (Equity)	2.58%
KALBE FARMA Tbk (Equity)	3.72%
MAYORA INDAH Tbk (Equity)	6.63%
MITRA KELUARGA KARYASEHAT Tbk (Equity)	4.75%

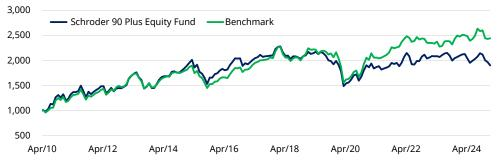
Investment Performance

Period	1 Month	3 Month	6 Month	YTD	1 Year	3 Year	5 Year	SI ^
Schroder 90 Plus Equity Fund	-3.22%	-10.09%	-6.31%	-3.22%	-9.38%	0.88%	-0.38%	90.09%
Benchmark	0.41%	-6.14%	-2.02%	0.41%	-1.37%	7.21%	19.68%	144.07%
The Best Monthly Return	12.68% (Sep-10)						^ Since	e Inception
The Worst Monthly Return	-16.51%	(Mar-20)						

Monthly Returns During the Last 5 Years



Unit Price Movement Since Inception



About Custodian Bank

Citibank NA, Indonesia ("Citibank") is a branch office of Citibank NA, a banking institution domiciled and having its headquarter in USA. Citibank has a license from the OJK to operate as a custodian in the capital market based on Bapepam Chairman Decision No. Kep-91/PM/1991 dated 19 October 1991. Citibank is registered and supervised by the OJK.

MORE INFORMATION IS AVAILABLE IN THE FUND'S PROSPECTUS, WHICH IS AVAILABLE AT WWW.SCHRODERS.CO.ID

BASED ON THE PREVAILING OJK REGULATION, SUBSCRIPTION, SWITCHING AND REDEMPTION CONFIRMATION LETTERS ARE VALID PROOF OF MUTUAL FUND UNITS OWNERSHIP, WHICH ARE ISSUED AND DELIVERED BY THE CUSTODIAN BANK. INVESTMENT THROUGH MUTUAL FUNDS CONTAINS RISK. PRIOR TO INVESTING IN MUTUAL FUND, PROSPECTIVE INVESTORS MUST READ AND UNDERSTAND THE PROSPECTUS. PAST PERFORMANCE DOES NOT GUARANTEE/REFLECT INDICATIONS OF FUTURE PERFORMANCE. THE INDONESIAN FINANCIAL SERVICES AUTHORITY (OJK) MAKES NO STATEMENT OF APPROVAL OR DISAPPROVAL OF THIS INSTRUMENT, NOR EXPRESSING THE ACCURACY OR ADEQUACY OF THE CONTENTS OF THIS MUTUAL FUND PROSPECTUS. ANY STATEMENT CONTRARY WITH THESE MATTER IS AN ILLEGAL ACT.

Mutual fund is a capital market product and is not issued by Mutual Fund Selling Agent/banks. Mutual Fund Selling Agent is not responsible for the demands and risks of managing the mutual fund portfolio carried out by PT Schroder Investment Management Indonesia ("PTSIMI"). This fund factsheet does not replace the Mutual Fund Prospectus and has been prepared by PTSIMI for information purposes only and is not an offer to buy or a request to sell. All information contained in this document is presented correctly. If necessary, investors are advised to seek professional opinion before making investment decisions. Past performance is not necessarily a guide to future performance, nor are estimates made to give an indication of future performance or trends. PTSIMI as the Investment Manager is registered and supervised by the OJK.



Facebook: Schroders Indonesia Youtube: Schroders Indonesia LinkedIn: Schroders

